## Clean Technology Fund (CTF)

Financial Report

Prepared by the Trustee

As of September 30, 2018

## **Table of Contents**

Intr	oduction	3
	Trust Fund Financial Summary as of September 30, 2018	
1.	Pledges and Contributions -Summary	9
2.	Asset Mix and Investment Income	10
3.	Cumulative Net Commitments	12
4.	Funds Held in Trust with No Restrictions and Commitments Pending Cash Transfer	14
5.	Overall realized and unrealized gains or losses for the Promissory Notes held in Non-USD currencies	15

### Introduction

The Climate Investment Funds (CIF) were established in 2008 and its financial architecture is rooted in two trust funds. The Clean Technology Fund (CTF) aims to provide scaled-up financing to contribute to the demonstration, deployment, and transfer of low-carbon technologies with a significant potential for long-term greenhouse gas emissions savings. The Strategic Climate Fund (SCF) aims to provide financing to pilot new development approaches or scale-up activities aimed at a specific climate change challenge or sectoral response. The SCF currently finances three such programs: The Forest Investment Program (FIP), Pilot Program for Climate Resilience (PPCR), and Scaling Up Renewable Energy in Low-Income Countries Program (SREP).

The World Bank acts as the Trustee for the CIFs. This report is produced by the Trustee based on financial information as of September 30, 2018, in accordance with the Trustee's role as set forth in the Governance Framework for the CTF which states:

"The Trustee will provide to the CTF Trust Fund Committee regular reports on the financial status of the Trust Fund, as agreed between the Trustee and the CTF Trust Fund Committee."

This report provides (i) a snapshot of the financial status of the CTF Trust Fund as of September 30, 2018; (ii) the status of pledges and contributions, and (iii) the details of financial activities of the CTF Trust Fund.

## CTF Trust Fund Financial Summary as of September 30, 2018<sup>1</sup>

#### **Pledges and Contributions:**

As of September 30, 2018, nine contributors pledged USDeq. 5.44 billion to the CTF Trust Fund, which has been fully finalized through signed Contribution/Loan Agreements/Arrangements. Of the total amount of executed Contribution/Loan Agreements/Arrangements, the Trustee has received USDeq. 5.44 billion in cash and promissory notes.

#### **Investment Income and Return of Other Funds:**

Since inception through September 30, 2018, the CTF Trust Fund earned investment income of approximately USD 191 million on the undisbursed balance of the Trust Fund. In addition, the return of other funds amounted to USDeq. 11.9 million.

#### **Trustee Commitments:**

The Trustee makes commitments in the CTF Trust Fund based on the funding approvals of the CTF Trust Fund Committee. Cumulative net commitments made by the Trustee amounted to USDeq. 5.07 billion. This represents a increase of USDeq. 85 million due to the net commitment approvals since March 31, 2018. Of the total amount approved, USDeq. 4.95 billion was for projects and project preparation activities, USD 38.33 million was for MDB costs for project implementation and supervision services (MPIS costs), and USD 76.65 million was for administrative expenses of the CTF.

#### Cash Transfers:

Cash transfers are made to MDBs<sup>2</sup> on an as-needed basis to meet their projected disbursement requirements. The Trustee has transferred USDeq. 3.24 billion, of which net USDeq. 2 million was transferred between April 1, 2018 and September 30, 2018. As a result, USDeq. 1.83 billion remains payable to MDBs as of September 30, 2018.

Cash transfers related to the debt service payments to loan contributors is USDeq. 59.9 million as of September 30, 2018.

#### Funds Held in Trust:

**Funds Held in Trust** reflect financial activities related to donor payments (cash and promissory notes), encashment of promissory notes, investment income, cash transfers, and the revaluation of the balance of promissory notes at month end. <u>Funds Held in Trust as of September 30, 2018, amounted to USDeq. 2.40 billion</u>, out of which USDeq. 101 million is withheld for commitment purposes to mitigate the effects of foreign exchange rate movements on outstanding commitments. In addition, the net balance available for payments to the loan contributors from the net reflows is

<sup>&</sup>lt;sup>1</sup> Figures may not add up due to rounding.

<sup>&</sup>lt;sup>2</sup> The CIF funds are disbursed through the Multilateral Development Banks (MDBs) to support effective and flexible implementation of country-led programs and investments. The MDBs are the African Development Bank (AfDB), the Asian Development Bank (ADB), the European Bank for Reconstruction and Development (EBRD), the Inter-American Development Bank (IADB), the International Bank for Reconstruction and Development (IBRD)/International Development Association (IDA) (the World Bank), and the International Finance Corporation (IFC).

USDeq. 95.3 million of which USDeq. 8 million is to pay for the principal and interest payments due to the loan contributors in the next 12 months.

#### **Funding Availability for Trustee Commitments:**

After making provisions for projected country programming budget (USD 1.54 million), and the multi-year Learning & Knowledge exchange and special initiatives budget amount (USD 1.33 million), the funding available for Trustee Commitments is USDeq. 475.10 million, of which, USDeq. 123.50 million is the net investment income available for future admin expenses and loan losses. The balance USDeq. 351.60 million is available for Program and Project commitments.

#### Potential Available Resources (FY18-23):

The potential future resources from release of the currency reserve amount is USDeq. 101.2 million. The CTF TFC has approved a notional set-aside of USD 520 million for the Dedicated Private Sector Program (DPSP III), of which USDeq. 157.5 million has been approved for Projects or programs, and the balance amount of USDeq. 362.5 million is available for commitment approval. Funding will be available to make commitments under these investment plans only after the release of currency reserves (i.e. requiring encashment of outstanding promissory notes – see below).

#### Realized/Unrealized Exchange rate gain or loss:

The unencashed promissory notes in non-USD currencies are subject to exchange rate risk. Due to changes in the GBP/USD exchange rate from April 1, 2018 to September 30, 2018, the net realized/unrealized loss in the USDeq. value increased by USDeq. 52.38 million. The overall unrealized loss of USDeq. 118.04 million results in a decrease in the funding available for Trustee commitments.

## CTF TRUST FUND - RESOURCES AVAILABLE for COMMITMENTS

Inception through September 30, 2018

(USDeq. millions)

As of September 30, 2018

		Total
Cumulative Funding Received		
Contributions Received		
Cash Contributions		4,769.52
Unencashed promissory notes	a/	674.39
Total Contributions Received		5,443.91
Other Resources		
Investment Income		191.14
Otherincome	b/	11.86
Total Other Resources		202.99
Total Cumulative Funding Received (A)		5,646.90

Cumulative Funding Commitments		
Projects/Programs		5,567.23
MDB Project Implementation and Supervision services (MPIS	S) Costs	42.56
Cumulative Administrative Expenses		82.20
Total Cumulative Funding Commitments		5,691.98
Admin Budget Cancellations	c/	(5.54)
Project/Program, MPIS Cancellations	d/	(618.63)
Net Cumulative Funding Commitments (B)		5,067.81

Fund Balance (A - B)		579.10
Country Programming Budget reserve FY19-23	e/	(1.51)
Learning and Knowledge Exchange & Special Initiative Budge (Multi-Year)	<b>t</b>	(1.33)
Currency Risk Reserves	g/	(101.16)
Unrestricted Fund Balance for Trustee Commitments - Projects/Programs and Admin (C)		475.10
Net investment income available for Admin Budget commitment and the loan losses (D)	nents	123.50
Unrestricted Fund Balance for Project/Program commitments D)	s ( E = C -	351.60

CTF TRUST FUND - RESOURCES AVAILABLE for COMMITMENTS		
Inception through September 30, 2018		
(USDeq. millions)	As c	of September 30, 2018
Anticipated Commitments for Projects/Programs (FY19-FY21)		Total
Program/Project Funding and Fees- CTF Dedicated Private Sector	<u> </u>	_
Programs (DPSP)- Phase III (Total approved Investment Plan- USD 520		
Mn)		362.49
Total Anticipated Commitments (F)		362.49
Available Resources for Projects/Programs (G = E -F)		(10.89)
Potential Future Resources (FY18-FY21)		
Contributions not yet paid		-
Pledges		-
Release of Currency Risk Reserves	g/	101.16
Total Potential Future Resources (H)		101.16
Potential Available Resources for Projects/Programs (G+H)		90.27
Potential Net Future Resources for Admin Expenses and Loan Losses		
Projected Investment Income from October 2018 to FY23 (I)	h/	54.80
Projected Administrative Budget (FY20-23) (J)	i/	34.94
Potential Net investment income available for Admin Expenses and		
Loan losses ( K= I -J )		19.86
Potential Available Resources for Admin Expenses and Loan Losses ( E		
+K)	j/	143.36

- a/This amount represents USD equivalent of GBP 517.07 million.
- b/ Return of funds other than reflows due to be returned to the Trust Fund pursuant to the Financial Procedures Agreements consistent with the pertinent CTF funding approved by the CTF Trust Fund Committee.
- c/ The admin budget cancellations includes the unused admin budget refunds, Country Programming Budget revisions/cancellations by MDBs, Trustee and CIFAU.
- d/ Cancellation of program and project commitments approved by the committee
- e/ The amount of USD 0.1 million approved by TFC in June 2018 for the multi-year country programing budget and the balance in reserve estimate provided by CIFAU for the period FY19 FY23.
- f/ The multi-year Learning Knowledge Management Budget of USD 0.46 million & Special Initiative Budget of USD 0.27 million approved by the TFC in June 2018 and the multi year special initiative budget for CTF 2.0 of USD 0.59 million approved by TFC in June 2017, yet to be committed by the Trustee.
- g/ Amounts withheld to mitigate over-commitment risk resulting from the effects of currency exchange rate fluctuations on the value of outstanding non-USD denominated promissory notes.
- h/Investment income on undisbursed funds as projected by Trustee through the cash flow model assuming a stable investment environment, steady pace of cash transfers and encashment of unencashed promissory notes.
- i/FY19 Budget commitment approved by TFC on June 2018 was USD 8.36 million for Administrative services. There was also approval for a multi year initiative for 0.84 million. The amount approved for FY19 Administrative Services was extrapolated for 5 years. Projected administrative budget includes resources for administrative services provided by the CIF AU, Trustee and MDBs.
- j/ Losses on outgoing CTF Financial Products will be shared by all contributors on a prorata basis and covered to the extent available from the Net income (net investment income, interest and guarentee fees received in excess of 0.75%)

CTF TRUST FUND - CUMULATIVE OTHER FUNDING ACTIVITY	
Inception through September 30, 2018 (USDeq. millions)	As of September 30, 2018
Cumulative Debt Service Payments to Loan Contributors	
Principal Repayments	
Interest Payments	59.94
Total Cumulative Debt Service Payments to Loan Contributors	59.94
Reflows	a/155.26

a/Any payments of principal, interest from loans, which are due to be returned to the Trust Fund pursuant to the Financial Procedures Agreements consistent with the pertinent CTF funding approved by the CTF Trust Fund Committee. Payments in EUR currency are revalued as of September 30, 2018.

## 1. Pledges and Contributions -Summary

In USD millions

CLEAN TECHNOLOGY FUND
Table 1: Pledges and Contributions Summary
as of September 30, 2018
(in millions)

				in Contributio	n Currency			in USD e	q. a/	
					Cash				Cash	
	Contribution		Contribution	PNs	Receipts	Total	Contribution	PNs	Receipts	Total
Contributor	Туре	Currency	Receivable	Outstanding	f/	Contributions	Receivable	Outstanding	f/	Contributions
Australia	Grant	AUD	-		100	100	-	-	86	86
Canada	Loan	CAD	-		200	200	-	-	199	199
France	b/ Loan	EUR	-		203	203	-	-	235.1	235
Germany	c/ Loan	USD	-		615	615	-	-	615.0	615
Japan	d/ Grant	USD	-		1,056	1,056	-	-	1,056	1,056
Spain	Capital	EUR	-		80	80	-	-	106	106
Sweden	Grant	SEK	-		600	600	-	-	80	80
United Kingdo	m Capital	GBP	-	517	613	1,130	-	674	900	1,575
United States	e/ Grant	USD	-		1,492	1,492			1,492	1,492
							-	674	4,770	5,444

a/Represents realized amounts plus unrealized amounts valued on the basis of exchange rates as of September 30, 2018

Note: Totals may not add up due to rounding

 The above table shows the summary of pledges/promissory notes outstanding, contributions finalized, Cash and Promissory Note receipts and promissory notes outstanding. Pledges represent a Contributor's expression of intent to make a contribution and form the basis for the endorsement of CTF Investment Plans by the CTF Trust Fund Committee.

As of September 30, 2018, total pledges and contributions amounted to USDeq. 5.44 billion based on Contribution/Loan Agreements/Arrangements entered into by the Trustee with nine contributors and the total amount is received in cash and Promissory Notes as of September 30, 2018.

b/ France pledged USD 500 million, including: 1) a concessional loan to the CTF Trust Fund of USD 300 million (equivalent to EUR 203 million) and 2) USD 200 million in co-financing from Agence Francaise de Developpement (ADF) separate from the CTF and not subject to reporting by the trustee. The concessional loan is valued on the basis of exchange rates as of September 30, 2018

c/The EUR 500 million pledge was committed in USDeq. 615 million. The total loan contribution received is USD 615 million.

d/ The USD 1 billion pledge was committed in JPY in the amount of JPY 93 billion. The total amount received is USDeq. 1.056 billion

e/ The total pledge made by the United States to the CTF and SCF is USD 2 billion.

f/Includes cash receipts and encashed promissory notes.

## 2. Asset Mix and Investment Income

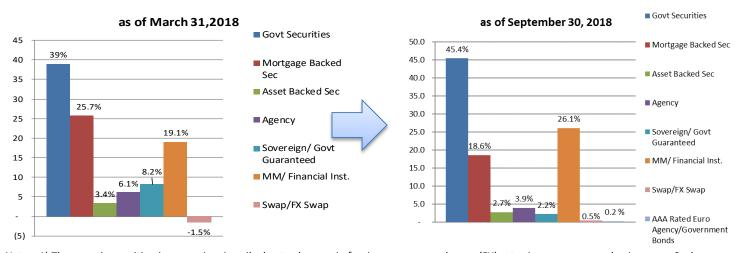
The undisbursed cash balance of the CTF Trust Fund is maintained in a commingled investment portfolio ("Pool") for all trust funds managed by IBRD. The Pool is managed actively and conservatively with capital preservation as the over-arching objective.

#### **ASSET MIX**

CTF Trust Fund assets are invested across three of the World Bank Trust Fund's investment model portfolios, ("Tranche 0" for short term working capital needs, "Tranche 1" with an investment horizon of one year, and "Tranche 2" with an investment horizon of three years). The latter two tranches aim to optimize investment returns subject to capital preservation with a high degree of confidence (based on statistical models) over the respective investment horizon. Although actual future returns will depend on market conditions, the Trust Fund Investment Pool portfolio is actively monitored and adjusted to preserve development partner funds over the investment horizons. Over shorter periods however, market volatility may result in negative actual or 'mark-to-market' returns.

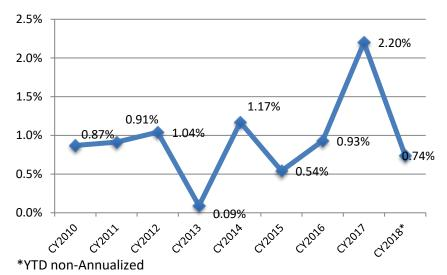
On July 1, 2015, the World Bank formally adopted the Conditional Value-at-Risk (CVaR) measure as the risk constraint in the management of trust funds. Funds are managed such that the expected maximum loss, as measured by the CVaR, at the portfolio's investment horizon, is not to exceed 1% with 99% confidence.

The portfolio allocation by asset class has the largest allocations to government securities, money market instruments, mortgage backed securities (MBS), agency and asset backed securities.



<u>Notes:</u> 1) The negative position in swaps is primarily due to changes in foreign currency exchange (FX) rates in cross currency basis swaps. Such swap instruments are used to implement currency hedges on bond positions within the portfolio. These hedges remain in place.

<sup>&</sup>lt;sup>3</sup> Mark-to-market returns or losses represent returns or losses generated through an accounting entry rather than the actual sale of a security.



#### **INVESTMENT RETURNS**

The CTF Trust Fund achieved a calendar year-to-date 2018 return of 0.74%. Returns in the first three quarters of 2018 were driven by headline risks related to the threat of escalating trade tensions, geopolitics and the knock-on effects on global growth.

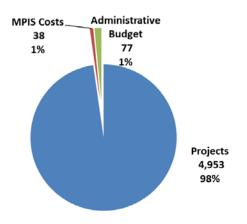
#### **ADJUSTMENTS FOR CHANGES IN MARKET CONDITIONS**

As a gradual move to higher rates in the coming years is expected, the outlook for fixed-income investments continues to be for low returns, as increases in market interest rates could result in unrealized (i.e., mark-to-market) losses for fixed income returns in general. Given the challenging environment for fixed income investments, the Trustee has taken steps to reduce the interest rate sensitivity (known as "duration") of the Trust Fund Investment Pool portfolio to limit the impact of potential future interest rate increases. The short maturity/duration nature of the portfolio gives space and flexibility to tactically move into higher yields going forward. Additionally, efforts are underway by the Trustee to enable investments in a broader universe of assets to achieve greater diversification of portfolio risks and increase returns. Diversification opportunities include emerging market sovereign bonds, covered bonds and new money market instruments.

## 3. Cumulative Net Commitments

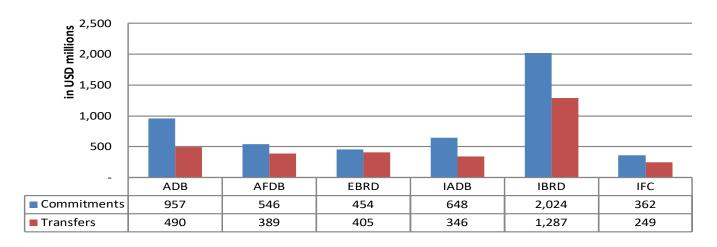
In USD millions

## **Total Net Commitments by the Trustee by Activity**



Since inception to September 30, 2018, the net commitments made by the Trustee based on the funding approvals of CTF Trust Fund Committee totaled USD eq. 5.07 billion. Projects, including project preparation grants represent about 98%, MPIS costs 1%, administrative budgets for the CIF Administrative Unit, and the Trustee and the MDBs 1%.

### **Net Project and Program Commitments by MDB**

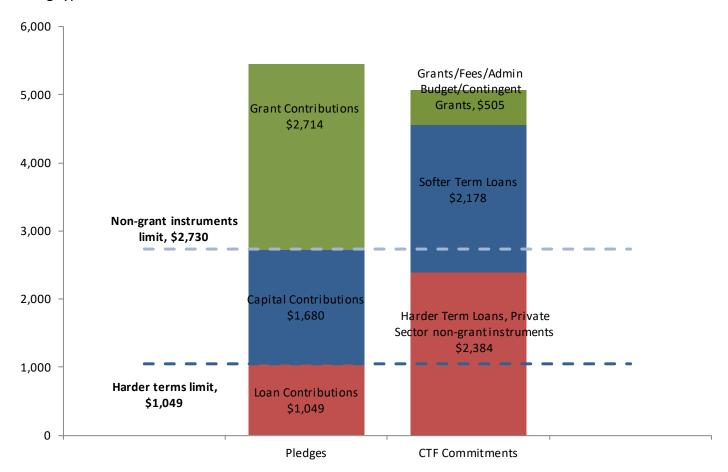


#### **CTF FUNDING LIMITS**

In accordance with the Principles regarding Contributions to the CTF, outgoing financing cannot be more concessional than contributed funds, i.e.:

- (a) Grant Contributions may be used to finance grants, concessional loans and other financial products, such as guarantees.
- (b) Capital Contributions may be used to finance concessional loans and other financial products, such as guarantees;
- (c) Loan Contributions may be used to finance loans and other financial products, such as guarantees, on terms no more concessional than the terms of the contributions.

This chart shows pledges by contribution type and CTF funding (excluding projects in the pipeline) by financing product. As shown in the chart, funding decisions made to date adhere to the funding limits set by the incoming funding types from the Contributors.



# 4. Funds Held in Trust with No Restrictions and Commitments Pending Cash Transfer

In USDeq. millions

#### CLEAN TECHNOLOGY FUND

#### Table 5: Schedule of Receipts and Cash Transfers

Updated as of September 30, 2018

	As of Septemb	er 30, 2018	As of March	31, 2018	Change	
	(a)		(b)		(c) = (a) -	(b)
1. Cumulative Receipts		5,647		5,693		(46)
a. Cash receipts and encashed promissory notes	4,770	3,047	4,785	3,033	(15)	(40)
b. Unencashed promissory notes	674		727		(52)	
c. Investment income earned on undisbursed balance	203		182		21	
2. Cumulative Cash Transfers		3,243		3,241		2
a. Projects	3,135		3,144		(8)	
b. MPIS Costs	34		32		2	
c. Administrative Budget	74		66		8	
3. Funds held in Trust ( 3 = 1 - 2 )		2,404		2,452		(48)
a. Cash and Investments	1,729		1,725			
b. Unencashed promissory notes	674		727			
4. Restricted Funds		101		109		(8)
5. Funds held in Trust with no restrictions ( 5 = 3 - 4 )		2,302		2,343		(40)
6. Trustee Commitments pending cash transfer		1,827		1,742		86
a. Projects and MPIS Costs	1,822		1,737		85	
b. Administrative Budget	3		3		(0)	
c. Country programing budget reserve FY18-FY23	2		2		(0)	
d. Learning and Knowledge Exchange & Special Initiative Budget	1		-		1	
7. Funds available to support Trustee Commitments		475		601		(126)
8. Net Balance Available for Payments to the loan contributors						
from Reflows received from MDBs b/		95		83		13
of which the funds restricted for payments to loan contributors						
in next 12 months		8		8		(0)

a/Valued on the basis of exchange rates as of September 30, 2018

Note: Totals may not add up due to rounding

	As of September 30, 2018	As of March 31, 2018	Change
1. Reflows and payments to loan contributors	(a)	(a)	(a)- (b)
a. Reflows - Interest and Principal reflows received from MDBs	155	139	16
b. Debt service payments to Loan Contributors	60	57	3
Net Balance of reflows and payments to loan contributors	95	83	13

b/The net balance of Reflows received from the MDBs and the payments made to the loan contributors. The breakdown of amounts by reflows and payments to loan contributors is shown in the table below

#### Highlights for the period April 1, 2018 through September 30, 2018:

- **Funds Held in Trust** represent cumulative receipts less cumulative cash transfers, and amount to USDeq. 2.40 billion as of September 30, 2018. Funds Held in Trust decreased by USDeq. 48 million since April 1, 2018 primarily due to:
  - o offset by USD 46 million decrease in cash receipts and promissory notes value, due to: i) depreciation of GBP and EUR since April 1, 2018, and ii) investment income receipts of USDeq. 21 million.
  - cash transfers to MDBs of USDeq. 16 million during the period, offset by USDeq. 14 million depreciation in transfers made in EUR currency. The net value is increase in cash transfers by USD 2 million.
- Trustee Commitments Pending Cash Transfer amount to USDeq. 1.8 billion, increased by USDeq. 86 million since April 1, 2018.
- Funds available to support Trustee commitments amount to USDeq. 475 million, representing a decrease of USDeq. 126 million since April 1, 2018.
- Funds available to support payments to loan contributors amount to USDeq. 95 million, of which the amount restricted to cover the payments in the next 12 months is USDeq. 8 million.
- The funds restricted to cover the impact of currency exchange fluctuations on commitments made by the Trustee amounted to USDeq. 101 million.

## 5. Overall realized and unrealized gains or losses for the Promissory Notes held in Non-USD currencies.

#### *In millions*

		Amount	in Currency			Amount in USD eq.		Currency Exchange rate changes in USD eq.			
Donor/Program	Currency	Promissory Note (PN) received	PN Encashment	PN Unencashed	Promissory Note (PN) @Receipt date	PN Encashment (FXR)	PN Unencashed as of September 30, 2018		Unrealized- PN	Promissory Note vs (Encashments+une ncashed)	
Japan		92,655	92,655	0	1,129	1,056	. 0	(73)	0	(73)	
CTF	JPY	92,655	92,655	0	1,129	1,056	0	(73)	0	(73)	
United Kingdom		1,130	613	517	948	900	674	(47)	(118)	(165)	
CTF	GBP	1,130	613	517	948	900	674	(47)	(118)	(165)	
Grand Total	_				2,076	1,957	674	(120)	(118)	(238)	
	•										