

Clean Technology Fund (CTF)

Financial Report

Prepared by the Trustee

As of March 31, 2021



Table of Contents

Intr	oduction	3
CTF	Trust Fund Financial Summary as of March 31, 2021	4
	Pledges and Contributions -Summary	
2.	Asset Mix and Investment Income	. 10
3.	Cumulative Net Commitments	. 12
4.	Funds Held in Trust with No Restrictions and Commitments Pending Cash Transfer	. 14
5.	Overall realized and unrealized gains or losses for the Promissory Notes held in Non-USD currencies	. 15



Introduction

The Climate Investment Funds (CIF) were established in 2008 and comprise two trust funds. The Clean Technology Fund (CTF) provides resources to scale up low-carbon technologies with a significant potential for long-term greenhouse gas emissions savings. The Strategic Climate Fund (SCF) provides financing to pilot new development approaches or scale-up activities aimed at a specific climate change challenge or sectoral response. The SCF currently finances three such programs: The Forest Investment Program (FIP), Pilot Program for Climate Resilience (PPCR), and Scaling Up Renewable Energy in Low-Income Countries Program (SREP).

The World Bank acts as the Trustee for the CIF. This report is produced by the Trustee based on financial information as of March 31, 2021, in accordance with the Trustee's role as set forth in the Governance Framework for the CTF which states:

"The Trustee will provide to the CTF Trust Fund Committee regular reports on the financial status of the Trust Fund, as agreed between the Trustee and the CTF Trust Fund Committee."

This report provides (i) a snapshot of the financial status of the CTF Trust Fund as of March 31, 2021; (ii) highlights of activities between October 1, 2020 and March 31, 2021; (iii) the status of pledges and contributions, and (iv) the details of financial activities of the CTF Trust Fund.



CTF Trust Fund Financial Summary as of March 31, 2021¹

Pledges and Contributions:

As of March 31, 2021, nine contributors pledged USDeq. 5.79 billion to the CTF Trust Fund, which has been fully finalized through signed Contribution/Loan Agreements/Arrangements. Of the total amount of executed Contribution/Loan Agreements/Arrangements, the Trustee has received USDeq. 5.52 billion in cash and USDeq. 275.25 million in unencashed promissory notes.

Investment Income and Other Resources:

Since inception through March 31, 2021, the CTF Trust Fund earned investment income of USD 341.57 million on the undisbursed balance of the CTF Trust Fund. In addition, the return of other funds² amounted to USDeq. 30.64 million.

Trustee Commitments:

The Trustee makes commitments in the CTF Trust Fund based on the funding approvals of the CTF Trust Fund Committee. Cumulative net commitments made by the Trustee amounted to USDeq. 5.40 billion, including EUR 203 million committed for Projects/Programs. The decrease in net commitmements of USDeq. 112.51 million between October 1, 2020 and March 31, 2021 was mainly due to the commitment cancellations for the CTF Dedicated Private Sector Programs (DPSP) - Phase III. Of the total amount approved, USDeq. 5.31 billion was for projects, project preparation activities and MDB costs for project implementation and supervision services (MPIS), USD 98.7 million was for administrative expenses of the CTF.

Cash Transfers:

Cash transfers are made to MDBs³ on an as-needed basis to meet their projected disbursement requirements. The Trustee has transferred USDeq. 3.29 billion of which net USDeq. 21.42 million was transferred between October 1, 2020 and March 31, 2021. As a result, USDeq. 2.11 billion remains payable to MDBs as of March 31, 2021.

Cash transfers related to debt service payments to loan contributors amounted to USDeq. 150.52 million as of March 31, 2021.

Funds Held in Trust:

Funds Held in Trust reflect financial activities related to contribution payments (cash and promissory notes), encashment of promissory notes, investment income accrual, cash transfers, and the revaluation of the balance of promissory notes at the end of reporting period. <u>Funds Held in Trust as of March 31, 2021, amounted to USDeq. 2.87 billion</u>. In addition,

¹ Figures may not add up due to rounding.

² Return of other funds means any funds, other than reflows, due to be returned to the CTF Trust Fund pursuant to the Financial Procedures Agreements, consistent with the pertinent CTF funding approved by the CTF Trust Fund Committee. It includes investment income earned by MDBs as well as commitment, front end and late payment fees from MDBs.

³ The CIF funds are disbursed through the Multilateral Development Banks (MDBs) to support effective and flexible implementation of country-led programs and investments. The MDBs are the African Development Bank (AfDB), the Asian Development Bank (ADB), the European Bank for Reconstruction and Development (EBRD), the Inter-American Development Bank (IADB), the International Bank for Reconstruction and Development (IBRD)/International Development Association (IDA) (the World Bank), and the International Finance Corporation (IFC).



the net balance available for payments to loan contributors from the net reflows was USDeq. 142.65 million of which USDeq. 89.70 million will be required for principal and interest repayments to loan contributors in the next 12 months.

Funding Availability for Trustee Commitments:

After making provisions for currency risk reserve (USD 41.29 million), projected country engagement reserve (USD 0.89 million), and the multi-year Learning & Knowledge exchange and special initiatives budget amount (USD 2.29 million), the funding available for Trustee Commitments is USDeq. 716.03 million, of which USDeq. 270.32 million is the net investment income available for future administrative expenses and loan losses, and USDeq. 445.70 million is available for Program and Project commitments.

Potential Available Resources: The CIF Administrative Unit (CIF AU) has provided a pipeline of Projects/Programs for USDeq. 880.0 million. With the inclusion of the pipeline, the shortfall for resources for Projects/Programs is USDeq. 434.29 million.



CTF TRUST FUND - RESOURCES AVAILABLE for COMMITMENTS				
Inception through March 31, 2021		As of March 31,	As of March 31, 2021	As of March 31.
(USDeq. millions)		2021 USDeq.	USD	2021 EUR
Cumulative Funding Received				
Contributions Received				
Cash Contributions		5,517.61	5,279.42	203.0
Unencashed promissory notes	k/	275.25	275.25	-
Total Contributions Received		5,792.86	5,554.67	203.0
Investment Income and Other Resources				
Investment Income		341.57	341.57	-
Other income	a/	30.64	29.87	0.6
Total Other Resources		372.21	371.44	0.6
Total Cumulative Funding Received (A)		6,165.07	5,926.11	203.6
Cumulative Funding Commitments				
Projects/Programs		6,889.06	6,557.75	282.3
MDB Project Implementation and Supervision services (MPIS) Costs		56.38	56.38	-
Cumulative Administrative Expenses		105.06	105.06	-
Total Cumulative Funding Commitments		7,050.50	6,719.20	282.3
Administrative Expense Cancellations	b/	·	(6.36)	-
Projects/Programs, MPIS Cancellations	c/	(1,639.57)	(1,546.46)	(79.3
Net Cumulative Funding Commitments (B)		5,404.57	5,166.38	203.0
Funding Availability(A - B)		760.50	759.73	0.6
Country Engagement Budget reserve FY21-23	d/	(0.89)	(0.89)	-
Learning and Knowledge Exchange & Special Initiative Budget (Multi-Year)	e/	(2.29)	(2.29)	-
Currency Risk Reserves	f/	(41.29)	(41.29)	-
Unrestricted Fund Balance for Trustee Commitments -Projects/Programs and Admin (C)		716.03	715.26	0.6
Net investment income available for Admin Budget commitments and the loa	an			
losses (D)		270.32	269.55	0.6
Unrestricted Funding Available for Projects/Programs commitments (E = C - D)) g/	445.70	445.70	0.0
Unrestricted Funding Available for Projects/Programs commitments	g/	144.94	145.46	0.0
Unrestricted Funding Available for Projects/Programs commitments -DPSP IV and other new Programs	/ g/	300.76	303.56	_



Inception through March 31, 2021 (USDeq. millions)		As of March 31, 2021 USDeq.	As of March 31, 2021 USD	As of March 31, 2021 EUR
Anticipated Commitments for Projects / Programs	millions)2021 USDeq.USD2021ted Commitments for Projects/ProgramsPhase IIIPhase III(Programs Funding and Fees- CTF Dedicated Private Sector Programs879.37879.37Phase IV879.37879.37879.37Phase IVe Resources for Projects/Programs (G = E -F)(433.66)(433.7)I Future Resources (FY21)tion Receivableof Currency Risk Reservesf/41.2941.29tential Future Resources (H)I Available Resources for Projects/Programs (G+H)(392.38)(392.37)I Net Future Resources for Admin Expenses and Loan Lossesd Investment Income from Apr 2021 to FY26 (I)h/120.70120.70d Administrative Budget (FY22-26)(J)i/45.9045.90I Net investment income available for Admin Expenses and Loan			
(DPSP)- Phase III		-	-	_
(DPSP)- Phase IV		879.37	879.37	_
Total Anticipated Commitments (F)	١/			-
Available Resources for Projects/Programs (G = E -F)		(433.66)	(433.7)	0.00
Potential Future Resources (FY21)				
Contribution Receivable		-	-	-
Pledges		-	-	-
Release of Currency Risk Reserves	f/	41.29	41.29	-
Total Potential Future Resources (H)		41.29	41.29	-
Potential Available Resources for Projects/Programs (G+H)		(392.38)	(392.37)	0.00
Potential Net Future Resources for Admin Evnenses and Loan Losses				
Projected Investment Income from Apr 2021 to FY26 (I)	h/	120.70	120.70	-
Projected Administrative Budget (FY22-26) (J)	i/	45.90	45.90	-
Potential Net investment income available for Admin Expenses and Loan				
losses (K=I-J)		74.81	74.81	-
Potential Available Resources for Admin Expenses and Loan Losses (D + K)	i/			

a/ Return of funds other than reflows due to be returned to the Trust Fund pursuant to the Financial Procedures Agreements consistent with the

pertinent CTF funding approved by the CTF Trust Fund Committee.Includes Investment income, commitment fee, front end fee and late payment fee from MDB's.

b/ The admin budget cancellations includes the unused admin budget refunds, Country Programming Budget revisions/cancellations by MDBs, Trustee and CIFAU.

c/ Cancellation of program and project commitments approved by the committee

d/ The amount of USD 0.5 million approved by TFC in June 2019 for the multi-year country programing budget and the balance in reserve estimate provided by CIFAU for the period FY21 - FY23.

e/Includes the funding set aside of USD 1.7 million for the multi-year E&L initiative (year 3), the commitment of which requires the approval of the TFC, and USD 0.59 million committed under the special initiative related to CTF 2.0 as approved by the TFC in June 2017.

f/ Amounts withheld to mitigate over-commitment risk resulting from the effects of currency exchange rate fluctuations on the value of outstanding non-USD denominated promissory notes.

g/In January 2019, the CTF Trust Fund Committee agreed that any remaining resources in CTF that can be made available for further programming may be used to fund more projects/programs under DPSP III. Subsequently all the resources were programmed. The amount of USD 144.94 cancelled after June 30, 2020 is not available for programming pending the decision from the CTF committee about the usage of these funds. Only the new contributions signed and received after January 2019 are considered as available for new non-DPSP-III programs/projects. The EURO balance available for commitments in EURO currency is nil.

h/Investment income on undisbursed funds as projected by Trustee through the cash flow model assuming a stable investment environment, steady pace of cash transfers and encashment of unencashed promissory notes.

i/ FY21 Budget commitment approved by TFC in June 2020 was USD 9.18 million for Administrative service and an approval for USD 3.05 million for a multi year initiative. The amount approved for FY21 Administrative Services was extrapolated for 5 years. Projected administrative budget includes resources for administrative services provided by the CIF AU, Trustee and MDBs.

j/ Losses on outgoing CTF Financial Products will be shared as stipulated by the Principles regarding Contributions to the CTF and covered to the extent k/ This amount represents the USD equivalent of the UK's GBP 200 million outstanding PNs.

I/ Anticipated commitment pipeline information provided by CIFAU



CTF TRUST FUND - CUMULATIVE OTHER FUNDING ACTIVITY Inception through March 31, 2021 (USDeg. millions)	As of March 31, 2021 USDeq.
Cumulative Debt Service Payments to Loan Contributors	
Principal Repayments	70.48
Interest Payments	80.05
Total Cumulative Debt Service Payments to Loan Contributors	150.53
Reflows	a/ 293.18

a/ Any payments of principal, interest from loans, which are due to be returned to the Trust Fund pursuant to the Financial Procedures Agreements consistent with the pertinent CTF funding approved by the CTFTrust Fund Committee. Payments in EUR currency are revalued as of March 31, 2021. For the avoidance of doubt, the Reflow does not include any return of funds from CTF grants or Administrative Costs, including cancelled or unused funds, or any investment income earned on CTF resources held by any MDB.



1. Pledges and Contributions -Summary

In USD millions

CLEAN TECHNOLOGY FUND Table 1: Pledges and Contributions Summary as of March 31, 2021 (in millions)

				in Contribution	Currency	,	in USD eq. a/				
					Cash						
	Contribution		Contribution	PNs	Receipt	Total	Contribution	PNs	Cash	Total	
Contributor	Туре	Currency	Receivable	Outstanding	s f/	Contributions	Receivable	Outstanding	Receipts f/	Contributions	
Australia	Grant	AUD	-		100	100	-	-	86	86	
Canada	Loan	CAD	-		200	200	-	-	199	199	
France	b/ Loan	EUR	-		203	203	-	-	238	238	
Germany	c/ Loan	USD	-		615	615	-	-	615	615	
Germany	Grant	EUR	-		80	80	-	-	97	97	
Japan	d/ Grant	USD	-		1,056	1,056	-	-	1,056	1,056	
Spain	Capital	EUR	-		80	80	-	-	106	106	
Sweden	Grant	SEK	-		600	600	-	-	80	80	
United Kingdo	m Capital	GBP	-	200	1,130	1,330	-	275	1,548	1,824	
United States	e/ Grant	USD	-		1,492	1,492	-	-	1,492	1,492	
							-	275	5,518	5,793	

a/ Represents realized amounts plus unrealized amounts valued on the basis of exchange rates as of March 31, 2021

b/ France pledged USD 500 million, including: 1) a concessional loan to the CTF Trust Fund of USD 300 million (equivalent to EUR 203 million) and 2) USD 200 million in cofinancing from Agence Francaise de Developpement (ADF) separate from the CTF and not subject to reporting by the trustee. The concessional loan is valued on the basis of exchange rates as of" March 31, 2021.

c/The EUR 500 million pledge was committed in USDeq. 615 million. The total loan contribution received is USD 615 million.

d/ The USD 1 billion pledge was committed in JPY in the amount of JPY 93 billion. The total amount received is USDeq. 1.056 billion

e/ The total pledge made by the United States to the CTF and SCF is USD 2 billion.

f/ Includes cash receipts and encashed promissory notes.

Note: Totals may not add up due to rounding

- The above table shows the summary of pledges outstanding, contributions finalized, Cash and Promissory Note receipts and promissory notes outstanding. Pledges represent a Contributor's expression of intent to make a contribution and form the basis for the endorsement of CTF Investment Plans by the CTF Trust Fund Committee.
- As of March 31, 2021, total pledges and contributions amounted to USDeq. 5.79 billion based on Contribution/Loan Agreements/Arrangements entered by the Trustee with nine contributors and the total amount received in cash as of March 31, 2021 amounted to USDeq. 5.52 billion.
- During the period from October 1, 2020 to March 31, 2021, the United Kingdom deposited new promissory notes in the amount of GBP 12.58 million. Germany made new Grant Contribution of Euro 80 million.



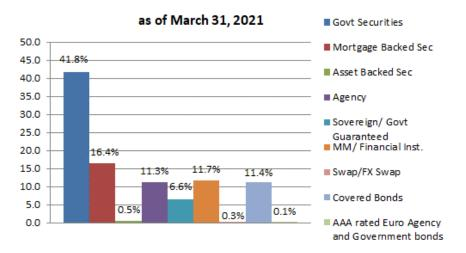
2. Asset Mix and Investment Income

The undisbursed cash balance of the CTF Trust Fund is maintained in a commingled investment portfolio ("Pool") for all trust funds managed by IBRD. The Pool is managed actively and conservatively with capital preservation as the over-arching objective.

ASSET MIX

CTF Trust Fund assets are invested across three of the World Bank Trust Fund's investment model portfolios: "Model Portfolio 0" for short term working capital needs, "Model Portfolio 1" with an investment horizon of one year, and "Model Portfolio 2" with a broader investment universe and an investment horizon of three years. The investment objectives for the CTF Trust Fund are to optimize investment returns subject to preserving capital and maintaining adequate liquidity to meet foreseeable cash flow needs, within a conservative risk management framework⁴. Although actual future returns will depend on market conditions, the Trust Fund Investment Pool is actively monitored and adjusted to preserve development partner funds over the investment horizons. Over shorter periods, however, market volatility may result in negative actual or 'mark-to-market'⁵ returns. Overall, the CTF Trust Fund cumulative returns have been driven by its investment in longer-term model portfolios, which may be exposed to higher volatility in returns over shorter periods but are expected to have higher returns over longer periods.

As of March 31, 2020, the portfolio allocation by asset class has the largest allocations to government securities, mortgage backed securities (MBS) and money market instruments.

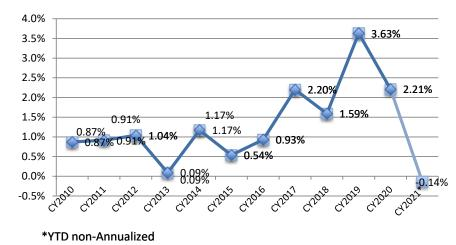


⁴ On July 1, 2015, the World Bank formally adopted the Conditional Value-at-Risk (CVaR) measure as the risk constraint in the management of trust funds which is defined as limiting the estimated average loss to the portfolio in the worst 1% of loss events. The World Bank Model Portfolios have their overall market risk constrained by a CVaR measure as follows:

The risk constraint of Model Portfolio 1 is expressed as the 1-year 99% Conditional VaR being no worse than -25bps

The risk constraint of Model Portfolio 2 is expressed as the 3-year 99% Conditional VaR being no worse than -100bps.

⁵ Mark-to-market gains or losses represent unrealized gains or losses resulting from changes in the value of securities in the portfolio which have not yet been sold.



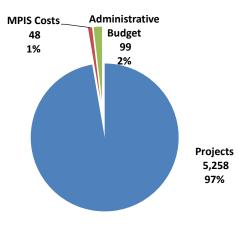
INVESTMENT RETURNS

The CTF Trust Fund liquid portfolio earned USD 341.6 million in investment income since inception. The portfolio returns through March of calendar year 2021 was (0.14%) non-annualized. The portfolio witnessed negative returns during the CY21 quarter due to steepening of the yield curve which negatively affected returns under Model Portfolio 2.



3. Cumulative Net Commitments

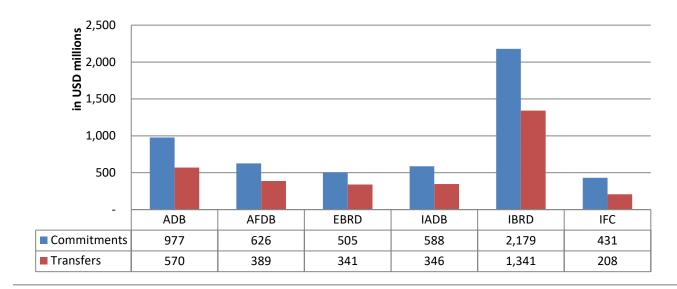
In USD millions



Total Net Commitments by the Trustee by Activity

Since inception to March 31, 2021, the net commitments made by the Trustee based on the funding approvals of CTF Trust Fund Committee totaled USD eq. 5.40 billion. Projects, including project preparation grants represent about 97%, MPIS costs 1%, administrative budgets for the CIF Administrative Unit, and the Trustee and the MDBs 2%.

Net Project and Program Commitments by MDB





CTF FUNDING LIMITS

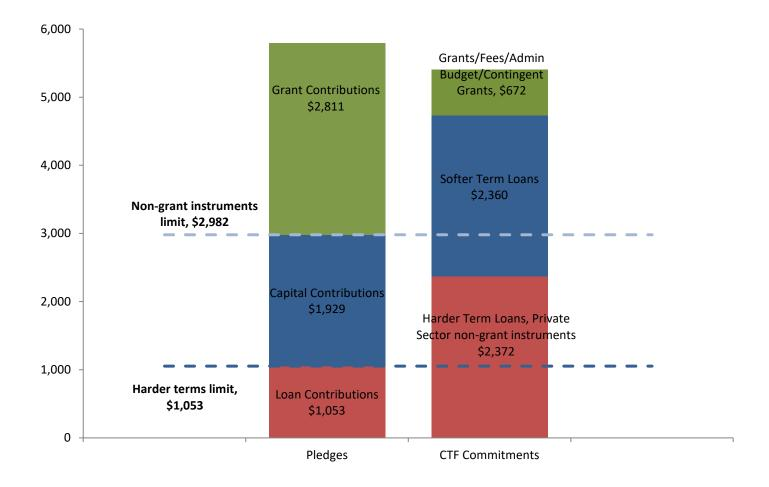
In accordance with the Principles regarding Contributions to the CTF, outgoing financing cannot be more concessional than contributed funds, i.e.:

(a) Grant Contributions may be used to finance grants, concessional loans and other financial products, such as guarantees.

(b) Capital Contributions may be used to finance concessional loans and other financial products, such as guarantees.

(c) Loan Contributions may be used to finance loans and other financial products, such as guarantees, on terms no more concessional than the terms of the contributions.

This chart shows pledges by contribution type and CTF funding (excluding projects in the pipeline) by financing product. As shown in the chart, funding decisions made to date adhere to the funding limits set by the incoming funding types from the Contributors.





4. Funds Held in Trust with No Restrictions and Commitments Pending Cash Transfer

In USDeq. millions

Table 5: Sched	AN TECHNOLOG dule of Receipts ated as of March	and Cash Trans	fers			
	As of March	31, 2021	As of Septemb	er 30, 2020	Chang	e
	(a)		(a)		(c) = (a) - (b)	
1. Cumulative Receipts		6,165		6,031		134
a. Cash receipts and encashed promissory notes	5,518		5,420		97	
b. Unencashed promissory notes	275		240		35	
c. Investment income earned on undisbursed balance & Return						
of funds other than reflows from MDB's	372		370		2	
2. Cumulative Cash Transfers		3,292		3,270		21
a. Projects	3,158		3,137		21	
b. MPIS Costs	36.71		36.19		1	
c. Administrative Budget	97		97		0	
3. Funds held in Trust (3 = 1 - 2)		2,873		2,761		113
a. Cash and Investments	2,598		2,520		78	
b. Unencashed promissory notes	275		240		35	
4. Restricted Funds		41		36		5
5. Funds held in Trust with no restrictions (5 = 3 - 4)		2,832		2,724		108
6. Trustee Commitments pending cash transfer		2,116		2,250		(134)
a. Projects and MPIS Costs	2,111		2,245		(133)	
b. Administrative Budget	1.53		2.16		(1)	
c.Country Engagement Budget reserve FY21-23	0.9		1		-	
d. Learning and Knowledge Exchange & Special Initiative Budget						
(Multi-Year)	2.3		2		-	
7. Funds available to support Trustee Commitments (7=5 - 6)		716		474		242
8. Net Balance Available for Payments to the loan contributors						
from Reflows received from MDBs b/		143		152		(10)
of which the funds restricted for payments to loan contributors						
in next 12 months		90		90		(0)

a/Valued on the basis of exchange rates as of March 31, 2021

b/The net balance of Reflows received from the MDBs and the payments made to the loan contributors. The breakdown of amounts by reflows and payments to loan contributors is shown in the table below

c/Amounts withheld to mitigate over-commitment risk resulting from the effects of currency exchange rate fluctuations on the value of outstanding non-USD denominated promissory notes.

Note: Totals may not add up due to rounding

	As of March 31, 2021	As of September 30, 2020	Change
1. Reflows and payments to loan contributors	(a)	(a)	(a)- (b)
a. Reflows - Interest and Principal reflows received from MDBs a/	293	258	35
b. Debt service payments to Loan Contributors	151	106	45
Net Balance of reflows and payments to loan contributors	143	152	(10)

a/ Any payments of principal, interest from loans, which are due to be returned to the Trust Fund pursuant to the Financial Procedures Agreements consistent with the pertinent CTF funding approved by the CTF Trust Fund Committee. Payments in EUR currency are revalued as of March 31, 2021. For the avoidance of doubt, the Reflow does not include any return of funds from CTF grants or Administrative Costs, including cancelled or unused funds, or any investment income earned on CTF resources held by any MDB.

Highlights for the period October 1, 2020 through March 31, 2021:

- *Funds Held in Trust* represent cumulative receipts less cumulative cash transfers, and amount to USDeq. 2.87 billion as of March 31, 2021. Funds Held in Trust increased by USDeq. 113 million since October 1, 2020 primarily due to:
 - Promissory Note deposit from United Kingdom of USDeq. 17 million, exchange rate gain on GBP promissory notes of USD eq. 18 million and increase in cash and investments for USD eq. 99 million offset by
 - cash transfers to MDBs/secretariat of USDeq. 21 million during the period for projects and administrative expenses
- *Trustee Commitments Pending Cash Transfer* amount to USDeq. 2.12 billion, decreased by USDeq. 134 million.
- *Funds available to support Trustee commitments* amount to USDeq. 716 million, representing a increase of USDeq. 242 million.

Funds available to support repayments to loan contributors amount to USDeq. 143 million, of which the amount restricted to cover the payments in the next 12 months is USDeq. 90 million.

5. Overall realized and unrealized gains or losses for the Promissory Notes held in Non-USD currencies.

In millions

CIF Promissory Notes in non-USD currencies - Exchange Rate Gain/Loss as of 03/31/2021

Amount in Currency							Amou	nt in USD eq.	Currency Exchange rate changes in USD eq.			
Donor/Program	Curr	Promissory Note (PN) received	Unpaid Installment	PN Encashment		Promissory Note (PN) @Receipt date	Unpaid Installment @March 31, 20		PN Unencashed as of March 31, 2021	Realized - PN Encashments	Unrealized- PN	Promissory Note vs (Encashments+une ncashed)
Japan		92,655	5	92,65	5 0	1,129	Ð	1,0	6 0	-73	0	-73
CTF	JPY	92,655	5	92,65	5 0	1,129	Ð	1,0	56 0	-73	0	-73
United Kingdom		1,330)	1,13	200	1,988	3	0 1,5	18 275	-192	14	-177
CTF	GBP	1,330)	0 1,13	200	1,988	3	0 1,5	18 275	-192	14	-177
Grand Total						3,11	7	0 2,6)5 275	-264	14	-250