Haiti Reconstruction Fund

Financial Report

Prepared by the Trustee

As of June 30, 2020



Table of Contents

Intr	oduction	3
HRF	Trust Fund Financial Summary as of June 30, 2020	4
1.	HRF Trust Fund Summary – Inception through June 30, 2020	5
2.	Contributions	6
3.	Asset Mix and Investment Income	7
4.	Cumulative Funding Decisions	8
5.	Funds Available	9
6.	Partner Entity Disbursements	. 10
Ann	ex I - Cumulative Funding Decisions Details	.11
۸nn	ev II - Partner Entity Dishursement Details	12

Introduction

The Haiti Reconstruction Fund (HRF) is a partnership between the international community and the Government of Haiti to help finance post-earthquake reconstruction. The Latin America and Caribbean Region of the World Bank acts as the HRF Secretariat; and the Development Finance Vice-Presidency acts as the Trustee for a Financial Intermediary Fund (FIF) in support of the HRF. The HRF mobilizes, coordinates and allocates contributions from bilateral and other donors to finance high-priority projects, programs and budget support. Proponents partner with the Inter-American Development Bank (IDB), the United Nations Development Programme (UNDP)¹ or the World Bank (WB and IFC) to ensure that international standards for quality, good governance and financial management are met.

The Trustee provides administrative and financial services to the HRF Steering Committee and donors, by receiving contributions from donors to the FIF, investing liquid assets pending cash transfer, and transferring funds to the HRF Partner Entities. Working closely with the HRF Secretariat, the Trustee also records funding decisions made by the Steering Committee.

The Trustee periodically provides to the Donors and the Steering Committee reports on the financial status of the Trust Fund.² The information contained in this report is prepared based on financial information as of June 30, 2020.

Following the extension of the Trust Fund that was approved by all donors on December 24, 2017, the Trust Fund will remain open until June 30, 2021 for monitoring and reporting of the HRF funded projects under implementation. The Trust Fund will accept the return of unused project funds and the posting/return of earned investment income from Partner Entities. At the request of the HRF Steering Committee, the Trustee has discontinued commitments and disbursements from the Trust Fund after December 31, 2017.

¹ The UNDP, through its Multi-donor Trust Fund Office, acts as Administrative Agent of the Participating UN Organizations in the United Nations Development Group Haiti Reconstruction Fund.

² The Trustee's financial status reports are publicly available at: www.worldbank.org/fiftrustee

HRF Trust Fund Financial Summary as of March 31, 2020

Pledges and Contributions:

The Trust Fund is closed for new commitments and disbursements since December 31, 2017. As of June 30, 2020, 19 donors had pledged and signed Administration Agreements or arrangements amounting to USD eq. 401.40 million³. The total agreement amount from all contributors for the fund will be USD eq. 401.40 million. The Trustee has received <u>USD 401.40 million</u> in cash to date from these donors.

Investment Income:

As of June 30, 2020, the HRF Trust Fund has earned investment income of approximately <u>USD 2.50 million</u> on the undisbursed balances in the Trust Fund. The HRF Trust Fund liquid portfolio returned 0.17% in 2020. The HRF Trust Fund balance is allocated to a highly liquid short-term investment portfolio.

In addition, the investment income received from the partner entities UNDP and IDB is USD 2.38 million.

Funding Approvals and Cash Transfers:

The cumulative funding decisions made by the HRF Steering Committee through June 30, 2020 totaled <u>USD 402.76 million</u>. Of the total amount approved, USD 384.43 million represents project⁵ approvals, USD 12.67 million is for the partner entity fees and USD 5.66 million is for the administrative budget. The Trustee has committed and transferred the project and the partner entity fees amount to the respective Partner Entities based on the approval of their complete project documents, and administrative budget to the Trustee and the Secretariat.

Funds Held in Trust:

Funds Held in Trust⁶ reflect contributions paid-in from donors, investment income and cash transfers. Funds Held in Trust as of June 30, 2020 amounted to USD 3.51 million.

Partner Entity Disbursements⁷:

As of June 30, 2020, the UNDP (in its capacity as the Administrative Agent ("AA") of the Participating UN Organizations in the United Nations Development Group Haiti Reconstruction Fund ("UNDG HRF")) has been allocated USD 167.58 million, of which USD 143.61 million has been disbursed; the World Bank has been allocated USD 132.20 million, of which USD 132.20 million has been disbursed; and the IDB has been allocated USD 97.32 million, of which USD 84.95 million has been disbursed.

³ The total contribution amount was USDeq. 411.40 million. Of which, the contribution receivable of USD 10 million from Spain is not expected to be received. Hence the total agreement amount will be considered equal to the receipt amount of USD 401.40 million.

⁴ Non-annualized rate of return up to June 30, 2020.

⁵ "Project" refers to all types of HRF funding, including project budget support.

⁶ Funds Held in Trust represents balance of cash, investments and unencashed promissory notes (if any) as of the reporting date.

⁷ The allocation and disbursed amounts are net of refunds from the executing agency based on the partner entity's information as of June 30, 2020.

1. HRF Trust Fund Summary – Inception through June 30, 2020

In USD millions

		Total	% of Total
Donor Pledges and Contributions			
Contributions		401.40	100.0%
Total Pledges and Contributions		401.40	100.0%
Cumulative Resources			
Resources received			
Cash Receipts		401.40	98.8%
Investment Income earned	a/	4.88	1.2%
Refund to Contributors		(0.01)	0.0%
Total Resources Received (A)		406.27	100.0%
Cumulative Funding Decisions			
Projects		384.43	95.5%
Fees		12.67	3.1%
Administrative Budgets		5.66	1.4%
Total Funding Decisions Net of Cancellations and Refunds (B)		402.76	100.0%
Total Funds Held in Trust as of Jun 30, 2020 (A)-(B)		3.51	

a/ includes USD 2.38 million investment income received from UNDP and IDB

NB: sub-totals may not add up accurately due to rounding errors

2. Contributions

Table 1: Status of Contributions

Updated as of Jun 30, 2020 (in millions)

	Effective Contribution			Receipts		
Agreed				•		
	Contribution	Contribution		Received		
Donor	Currency	Amount a/	USD eq.	Amount b/	USD	
Australia	AUD	10.00	8.56	10.00	8.56	
Brazil	USD	55.00	55.00	55.00	55.00	
Canada	CAD	46.30	45.50	46.30	45.50	
Colombia	USD	4.00	4.00	4.00	4.00	
Cyprus	USD	0.10	0.10	0.10	0.10	
Estonia	USD	0.05	0.05	0.05	0.05	
Finland	EUR	1.40	1.84	1.40	1.84	
France	EUR	24.82	32.28	24.82	32.28	
Ireland	EUR	1.00	1.33	1.00	1.33	
Japan	USD	30.00	30.00	30.00	30.00	
Latvia	LVL	0.03	0.06	0.03	0.06	
Nigeria	USD	5.00	5.00	5.00	5.00	
Norway	NOK	274.00	44.27	274.00	44.27	
Oman	USD	5.00	5.00	5.00	5.00	
State and Peace Building Fund	USD	2.00	2.00	2.00	2.00	
Spain	USD	20.00	20.00 c/	20.00	20.00	
Sweden	SEK	25.00	3.75	25.00	3.75	
Thailand	USD	2.30	2.30	2.30	2.30	
United States	USD	140.35	140.35	140.35	140.35	
Total USD equivalent			401.40		401.40	

a/ per countersigned Administration Agreements or arrangements in currencies

The above table shows the total contributions to the HRF, defined as those for which Administration Agreements or arrangements have been signed by donors and the Trustee.

b/in currencies of contribution

c/ The fund is closed for future commitments and disbursements on December 31, 2017. The agreed contribution amount from Spain is USD 30 million, however the contribution received is USD 20 million and hence the agreement amount is considered as USD 20 million for reporting purposes.

NB: sub-totals may not add up accurately due to rounding errors

3. Asset Mix and Investment Income

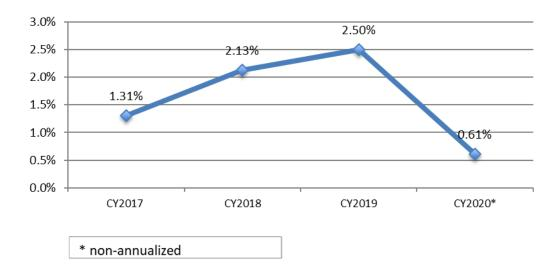
ASSET MIX

Funds held in trust by the World Bank (as the Trustee) are maintained in a commingled investment portfolio (the "Pool") for all trust funds administered by the World Bank. The assets in the Pool are managed in accordance with the investment strategy established for all trust funds administered by the World Bank. The Haiti Reconstruction Trust Fund funds are invested in cash portfolio of the World Bank's Trust Fund investment pool. This portfolio comprises bank deposits and investments in money market instruments with an investment horizon of less than 3 months. Typically, funds invested in a cash portfolio represent working capital and funds that are expected to be disbursed in less than a year.

On July 1, 2015, the World Bank formally adopted the Conditional Value-at-Risk (CVaR) measure as the risk constraint in the management of trust funds. Funds are managed such that the expected maximum loss, as measured by the CVaR, at the portfolio's investment horizon, is not to exceed 1% with 99% confidence.

INVESTMENT RETURNS

Funds Held in Trust are invested in a cash portfolio of the World Bank's Trust Fund investment pool. This portfolio comprises bank deposits and investments in money market instruments with an investment horizon of less than 3 months. Typically, funds invested in a cash portfolio represent working capital and funds that are expected to be disbursed in less than a year. As of June 30, 2020, the HRF Trust Fund has earned investment income of approximately USD 2.5 million on the undisbursed balance of the Trust Fund. The HRF Trust Fund liquid portfolio has returned 0.61% through the calendar year to June 30, 2020. In addition, the investment income of USD 2.38 million received from the partner entities UNDP and IDB.



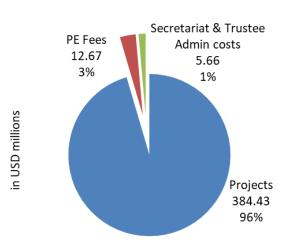
4. Cumulative Funding Decisions

SNAPSHOT OF FUNDING DECISIONS:

The cumulative funding decisions made by the HRF Steering Committee up to June 30, 2020 amount to USD 402.76 million (see Annex I).

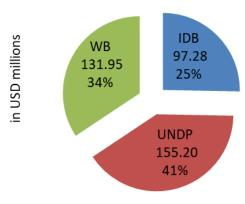
FUNDING DECISIONS BY ACTIVITY

Since inception to June 30, 2020 funding approvals made by the HRF Steering Committee totaled USD 402.76 million. Projects represent about 96%, fees for Partner Entities 3%, and administrative budgets for the Secretariat and the Trustee 1%.



PROJECT FUNDING DECISIONS BY PARTNER ENTITY

Of the total USD 384.43 million of approved projects to date, 41% has been committed UNDP, 34% to the World Bank as Partner Entity, and 25% to the IDB.



5. Funds Available

Haiti Reconstruction Fund Table 2: Schedule of Funds Available Updated as of Jun 30, 2020 (in USD millions)

	As of Jun 30, 2020 (a)		As of Mar 31, 2020 (b)		Changes since last report (c) = (a) - (b)	
1. Cumulative Receipts		406.28		406.27		0.01
a. Cash receipts from Donors	401.40		401.40		-	
b. Investment Income earned on undisbursed balances of HRF Funds	4.88 a	n/	4.87	a/	0.01	
2. Cumulative Cash Transfer		402.76		402.76		-
a. Projects	384.43		384.43		-	
b. Partner Entity Fees	12.67		12.67		-	
c. Administrative Budget	5.66		5.66		-	
3. Refund to Contributors		(0.013)		(0.013)		-
a. Sweden	(0.013)		(0.013)		-	
1. Funds held in Trust (3 = 1 - 2)		3.51		3.50		0.01

NB: sub-totals may not add up accurately due to rounding errors

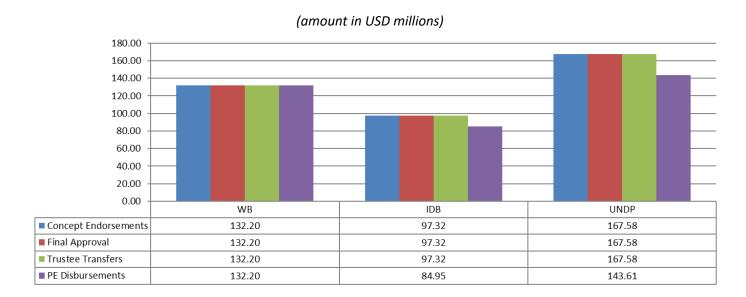
Highlights for the period April 1, 2020 through June 30, 2020:

Funds Held in Trust represents cumulative receipts less cumulative cash transfers, less refund to contributors, and amounted to USD 3.51 million as of June 30, 2020. Funds Held in Trust increased by USD 0.01 million due to investment income earned on undisbursed balance of HRF funds.

6. Partner Entity Disbursements⁸

PARTNER ENTITY DISBURSEMENT SUMMARY FOR PROJECTS AND ASSOCIATED FEES

As of June 30, 2020, the HRF Steering Committee has endorsed Concept Notes for 31 projects and approved final project proposals for all these projects. The Trustee has transferred funds totaling USD 397.10 million in respect of these approved projects and associated fees to the Partner Entities, upon receipt of cash transfer requests from the Partner Entities. The chart below shows the funding decisions and disbursements by Partner Entity, and Annex II provides details of project-by-project disbursement status. The total disbursements by the Partner Entities are USD 360.75 million. As of June 30, 2020, the UNDP has been allocated USD 167.58 million, of which USD 143.61 million has been disbursed; the World Bank has been allocated USD 132.20 million, of which USD 132.20 million has been disbursed; and the IDB has been allocated USD 97.32 million, of which USD 84.95 million has been disbursed.



⁸ This amounts in this section are net of refunds from the executing agency provided by the Partner Entities as of June 30, 2020.

Annex I - Cumulative Funding Decisions Details⁹

Updated as of June 30, 2020

In USD millions

Haiti Reconstruction Fund **Table 3: Cumulative Funding Decisions** Activity **Projects** Title Partner Entity Haiti Emergency Development Policy Operation - Budget Support WB 25.00 Debris Management Project UN 15.68 Program to Establish a Partial Credit Guarantee Fund IDB 12.50 Disaster Risk Reduction in the South Department UN 7.40 WB Port-au-Prince Neighborhood Housing Reconstruction Project 64.87 Capacity Building for Disaster Risk Management UN 1.89 Haiti Southwest Sustainable Development Program UN 7.40 IDB Enviornmental Protection of the Macaya National Park a/ 9.00 Sustainable Energy for Haiti a/ IDB 2.00 Institutional Transformation and Modernization of the Energy Sector III (PBG) a/ IDB 3.00 Capacity Building Program to the IHRC UN 0.93 Demolition and Debris Removal with Heavy Equipment UN 23.13 Reconstruction of the Education Sector IDB 10.00 Earthquake Prevention Plan for the North of Haiti UN 9.22 Housing and Neighborhood Reconstruction Support Program UN 22.83 16 Neighborhoods, 6 Camps UN 27.76 **TVET Education Project** IDB 4.94 Development of Milk Production and Processing in Haiti Buaget Support Operation - Economic Reconstruction and Growth Development UN 1.85 WB 10.00 Policy Grant (Cofinancing) Support to the Implementation of the Education Plan and Reform in Haiti IDB 3.49 School Feeding Program b/ WB 14.75 IDB 14.00 Budget Support Operation - Water and Sanitation **Budget Support Operation - Transport** IDB 7.00 Budget Support Operation - Education, and Water and Sanitation sectors WB 17.33 Péligre-Port-au-Prince Transmission Line project IDB 16.00 2015 Haitian Elections UN 1.00 Productive Infrastructure Program III IDB 15.35 Seeds Production UN 0.65 UN **Dairy Production** 1.20 Vocational School Project UN 15.77 Health Service Management Project UN 18.50 Sub-total 384.43

⁹ The participating UN organizations represented by UNDP in its capacity as the Administrative Agent ("AA").

Annex I - Cumulative Funding Decisions Details (cont.)¹⁰

In USD millions

Fees	Debris Management Project	UN	1.27
	Disaster Risk Reduction in the South Department	UN	0.60
	Capacity Building for Disaster Risk Management	UN	0.11
	Haiti Southwest Sustainable Development Program	UN	0.60
	Capacity Building Program to the IHRC	UN	0.07
	Demolition and Debris Removal with Heavy Equipment	UN	1.87
	Earthquake Prevention Plan for the North of Haiti	UN	0.74
	Housing and Neighborhood Reconstruction Support Program	UN	1.8
	16 Neighborhoods, 6 Camps	UN	2.2
	Development of Milk Production and Processing in Haiti	UN	0.1
	Audit fee	IDB	0.0
	Fee-School Feeding Program b/	WB	0.2
	Budget Support Operation - Education, and Water and Sanitation sectors -Fee	WB	
	Seeds Production	UN	0.0
	Dairy Production	UN	0.1
	Audit Fee for IADB for FY16	IDB	0.0
	Vocational School Project - Fees	UN	1.2
	Health Service Management Project	UN	1.5
		Sub-total	12.6
Administrative	FY11 Secretariat		1.0
Budgets	FY11 Trustee		0.4
	FY12 Secretariat		0.8
	FY12 Trustee		0.1
	FY13 Secretariat		0.7
	FY13 Trustee		0.1
	FY14 Secretariat		0.7
	FY14 Trustee		0.1
	Evaluation study of the HRF first phase - UNIVERSALIA		0.1
	FY15 Secretariat		0.3
	FY15 Trustee		0.0
	FY16 Trustee		0.0
	FY16 Secretariat		0.2
	FY17 Trustee		0.0
	FY18-21 Secretariat		0.1
	FY18-21 Trustee	Sub-total	0.2 5.6
		Total	402.7

a/ Original project title was Natural Disaster Mitigation in the South Department (USD 14 million).

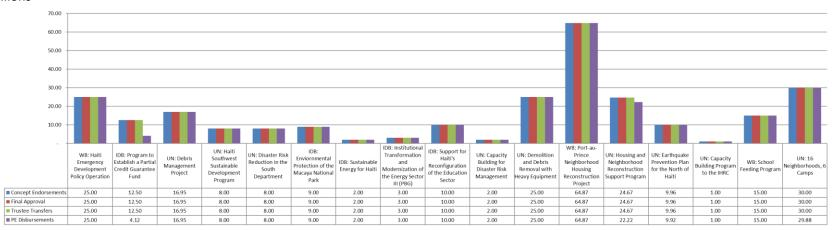
NB: sub-totals may not add up accurately due to rounding errors

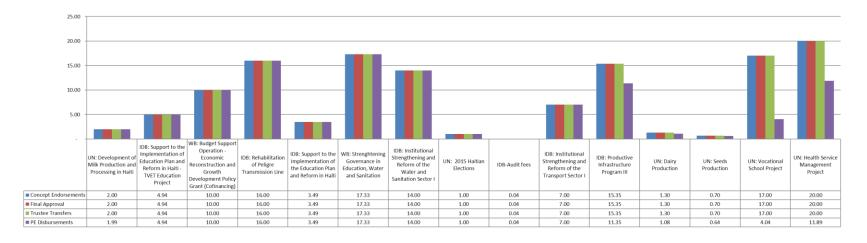
b/ The Steering Committee agreed to shift the targeted budget support operation (USD 14.75 million for projects and 0.25 million for fees) to the School Feeding Program.

¹⁰ The participating UN organizations represented by UNDP in its capacity as the Administrative Agent ("AA").

Annex II - Partner Entity Net Disbursement Details 11 12

In USD millions





¹¹ This section is based on the information provided by the Partner Entities as of June 30, 2020. The amounts are net of refunds from the executing agency provided by the Partner Entities as of June 30, 2020.

¹² The participating UN organizations represented by UNDP in its capacity as the Administrative Agent ("AA").