Haiti Reconstruction Fund

Financial Report

Prepared by the Trustee

As of March 31, 2013



Table of Contents

Table of Contents

Intr	oduction	3
HRF	Trust Fund Financial Summary as of March 31, 2013	4
1.	HRF Trust Fund Summary – Inception through March 31, 2013	5
2.	Contributions	6
3.	Asset Mix and Investment Income	7
4.	Cumulative Funding Decisions	8
5.	Funds Available	9
6.	Partner Entity Disbursements	10
Ann	ex I - Cumulative Funding Decisions Details	11
Ann	ex II – Partner Entity Disbursement Details	12

Introduction

The Haiti Reconstruction Fund (HRF) is a partnership between the international community and the Government of Haiti to help finance post-earthquake reconstruction. The Latin America and Caribbean Region of the World Bank acts as the HRF Secretariat; and the Concessional Finance and Partnerships Vice-Presidency acts as the Trustee for a Financial Intermediary Fund (FIF) in support of the HRF. The HRF mobilizes, coordinates and allocates contributions from bilateral and other donors to finance high-priority projects, programs and budget support. Proponents partner with the Inter-American Development Bank (IDB), the United Nations (UN) or the World Bank (WB and IFC) to ensure that international standards for quality, good governance and financial management are met.

The Trustee provides administrative and financial services to the HRF Steering Committee and donors, by receiving contributions from donors to the FIF, investing liquid assets pending cash transfer, and transferring funds to the HRF Partner Entities. Working closely with the HRF Secretariat, the Trustee also records funding decisions made by the Steering Committee.

The Trustee periodically provides to the Donors and the Steering Committee reports on the financial status of the Trust Fund. The information contained in this report is prepared based on financial information as of March 31, 2013.

¹ The Trustee's financial status reports are publicly available at: www.worldbank.org/fiftrustee

HRF Trust Fund Financial Summary as of March 31, 2013

Pledges and Contributions:

As of March 31, 2013, 19 donors had pledged and signed Administration Agreements or arrangements amounting to USD eq. 396 million. The Trustee has received USD 381 million in cash to date from these donors.

Investment Income:

As of March 31, 2013, the HRF Trust Fund had earned investment income of approximately <u>USD 1.29 million</u> on the undisbursed balances in the Trust Fund. The HRF Trust Fund liquid portfolio returned 0.26% for the calendar year 2012 and 0.06% in 2013 to date. The HRF Trust Fund balance is allocated to a highly liquid short term investment portfolio.

Funding Approvals:

The cumulative funding decisions made by the HRF Steering Committee through March 31, 2013 totaled <u>USD 278 million</u>. Of the total amount approved, USD 265 million represents project² approvals. Of this amount, USD 250 million has been committed by the Trustee to the respective Partner Entities based on the approval of their complete project documents, and USD 15 million has been set aside pending no-objection approval by the Steering Committee of complete project documents. An additional USD 99.78 million has been set aside in a financial reserve for future project approvals.

Cash Transfers:

Based on HRF Steering Committee funding decisions, the Trustee has transferred a total of <u>USD 263 million</u> up to March 31, 2013, including USD 259 million for projects and Partner Entity fees.

Funds Held in Trust and Funds Available for HRF Steering Committee Funding Decisions

*Funds Held in Trust*³ reflect contributions paid-in from donors, investment income and cash transfers. Funds Held in Trust as of March 31, 2013 amounted to USD 120 million.

Partner Entity Disbursements:

As of March 31, 2013, USD 128 million has been allocated to the UN, of which USD 92 million has been disbursed; USD 42 million has been allocated to the IDB, of which USD 6 million has been disbursed; and USD 90 million has been allocated to the WB, of which USD 33 million has been disbursed. Since September 30, 2012, disbursements by the Partner Entities increased by USD 8 million.

Funds available to support new HRF Steering Committee funding decisions amounted to USD 4.77 million as of March 31, 2013.

² "Project" refers to all types of HRF funding, including budget support.

³ Funds Held in Trust represents balance of cash, investments and unencashed promissory notes (if any) as of the reporting date.

1. HRF Trust Fund Summary – Inception through March 31, 2013

	Total	% of Total
Donor Pledges and Contributions		
Contributions	396.05	100.0%
Pledges		0.0%
Total Pledges and Contributions	396.05	100.0%
<u>Cumulative Resources</u>		
Resources received		
Cash Receipts	381.05	95.9%
Investment Income earned	1.29	0.3%
Total Resources Received	382.34	96.2%
Resources not yet received		
Contributions not yet paid	15.00	3.8%
Total resources not yet received	15.00	3.8%
Total Potential Resources (A) (in USD millions)	397.34	100.0%
Cumulative Funding Decisions		
Projects	264.58	95.2%
Fees	9.50	3.4%
Administrative Budgets	3.71	1.3%
Total Funding Decisions Net of Cancellations (B)	277.79	100.0%
Total Potential Resources Net of Funding Decisions (A) - (B)	119.55	
Financial Reserve	99.78	
Total Potential Resources Net of Funding Decisions and Financial Reserve	19.77	
Funds Available		
Funds Held in Trust with no restrictions	19.77	
Approved Amounts Pending Cash Transfers	15.00	
Total Funds Available to Support HRF Steering Committee Decisions	4.77	

2. Contributions

	Effective Contribution			Receipts	
		Agreed			
	Contribution	Contribution		Received	
Donor	Currency	Amount a/	USD eq.	Amount b/	USD
Australia	AUD	10.00	8.56	10.00	8.56
Brazil	USD	55.00	55.00	55.00	55.00
Canada	CAD	46.30	45.50	46.30	45.50
Colombia	USD	4.00	4.00	4.00	4.00
Cyprus	USD	0.10	0.10	0.10	0.10
Estonia	USD	0.05	0.05	0.05	0.05
Finland	EUR	1.40	1.84	1.40	1.84
France	EUR	24.82	32.28	24.82	32.28
Ireland	EUR	1.00	1.33	1.00	1.33
Japan	USD	30.00	30.00	30.00	30.00
Latvia	LVL	0.03	0.06	0.03	0.06
Norway	NOK	274.00	44.27	274.00	44.27
Nigeria	USD	5.00	5.00	5.00	5.00
Oman	USD	5.00	5.00	5.00	5.00
State and Peace Building Fund	USD	2.00	2.00	2.00	2.00
Spain	USD	30.00	30.00	20.00	20.00
Sweden	SEK	25.00	3.75	25.00	3.75
Thailand	USD	2.30	2.30	2.30	2.30
United States	USD	125.00	125.00	120.00	120.00
Total USD equivalent			396.05		381.05

a/per countersigned Administration Agreements or arrangements in currencies

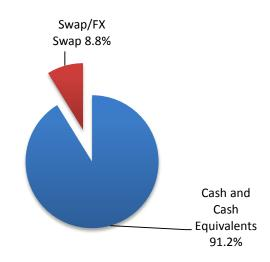
- The above table shows the total contributions to the HRF, defined as those for which Administration
 Agreements or arrangements have been signed by donors and the Trustee. As of March 31, 2013, the
 Trustee had entered into Administration Agreements/Administration Arrangements with 19 donors for
 a total of USD eq. 396 million and received USD 381 million in cash to date from these donors.
- Receipts of USD 5 million are pending from the United States, and USD 10 million from Spain.

b/in currencies of contribution

3. Asset Mix and Investment Income

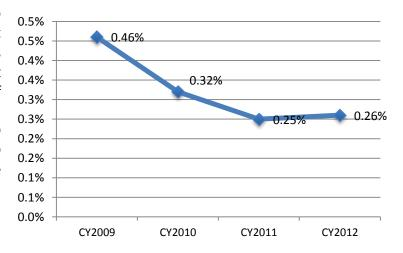
ASSET MIX

Cash assets held in trust by the World Bank (as the Trustee) are maintained in a commingled investment portfolio (the "Pool") for all trust funds administered by the World Bank. The assets in the Pool are managed in accordance with the investment strategy established for all trust funds administered by the World Bank. The Pool is actively managed so that the probability of incurring negative returns is no more than 1% over the applicable investment horizon.



INVESTMENT RETURNS

The HRF funds are invested in cash portfolio of the World Bank's Trust Fund investment pool. This portfolio comprises bank deposits and investments in money market instruments with an investment horizon of less than 3 months. The HRF Trust Fund liquid portfolio (which totaled approximately USD 120 million at end-March 2013) earned USD 1.29 million in investment income since inception.



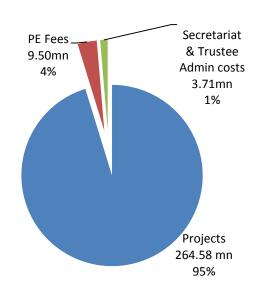
4. Cumulative Funding Decisions

SNAPSHOT OF FUNDING DECISIONS:

• The cumulative funding decisions made by the HRF Steering Committee up to March 31, 2013 amount to USD 278 million (see Annex I).

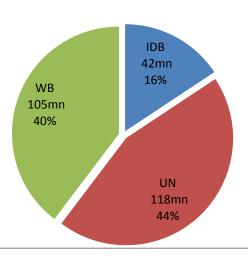
FUNDING DECISIONS BY ACTIVITY

Since inception to March 31, 2013 funding approvals made by the HRF Steering Committee totaled USD 278 million. Projects represent about 95%, fees for Partner Entities 4%, and administrative budgets for the Secretariat and the Trustee 1%.



PROJECT FUNDING DECISIONS BY PARTNER ENTITY

Of the total USD 265 million of approved projects to date, 40 % has been allocated to the World Bank as Partner Entity, 44 % to the UN, and 16 % to the IDB. The average size of HRF projects is USD 16 million.



5. Funds Available

In USD millions

	As of March	31, 2013	As of Decemb	er 31, 2012	Changes since	e last report
	(a)	_	(a)		(c) = (a)) - (b)
1. Cumulative Receipts		382.34		382.24		0.10
a. Cash receipts from Donors	381.05		381.05		-	
b. Investment Income earned on undisbursed balances of HRF Funds	1.29		1.18		0.10	
2. Cumulative Cash Transfer		262.79		262.76		0.02
a. Projects	249.58		249.58		-	
b. Partner Entity Fees	9.50		9.50		-	
c. Administrative Budget	3.71		3.68		0.02	
3. Funds held in Trust (3 = 1 - 2)	-	119.55		119.47		0.08
4. Financial Reserve a/		99.78		67.50		32.28
5. Funds held in Trust with no Restrictions (5 = 3 - 4)	- -	19.77		51.97		(32.20)
6. Funding Decisions pending Cash Transfer		15.00		15.03		(0.03)
a. Projects	15.00		15.00		-	
b. Partner Entity Fees	-		-		-	
c. Administrative Budget	-		0.03		(0.03)	
7. Funds available to support HRF Steering Committee Funding Decisions (7 = 5 - 6)	4.77		36.95		(32.18)

a/Reflects the HRF Steering Committee's decision to reserve resources for future funding decisions.

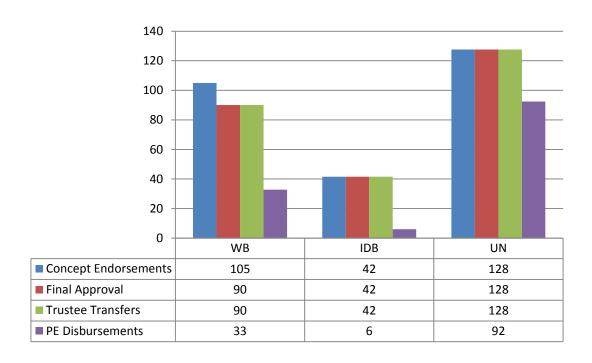
Highlights for the period January 1, 2013 through March 31, 2013:

- Funds Held in Trust represent cumulative receipts less cumulative cash transfers, and amounted to USD 120 million as of March 31, 2013. Funds Held in Trust increased by USD 0.08 million due to:
 - o Investment Income earned during the period of January 1, 2013 to March 31, 203.
- *Financial Reserve* increased by USD 32 million reflecting the HRF Steering Committee's decisions to reserve resources for future funding decisions in February 2013.
- **Funding Decisions Pending Cash Transfer** arising from the HRF Steering Committee approvals amounted to USD 15 million.
- Funding Availability decreased to less than USD 5 million as of March 31, 2013.

6. Partner Entity Disbursements⁴

PARTNER ENTITY DISBURSEMENT SUMMARY

As of March 31, 2013, the HRF Steering Committee has endorsed Concept Notes for 17 projects. Sixteen of these have also received final approval from the Steering Committee. The Trustee has transferred funds totaling USD 259 million in respect of these approved projects and associated fees to the Partner Entities, upon receipt of cash transfer requests from the Partner Entities. The figure shows the funding decisions and disbursements by Partner Entity, and the figure in Annex II details project-by-project disbursement status. The total disbursements by the Partner Entities are USD 131 million, increased by USD 8 million since December 31, 2012. As of March 31, 2013, the UN has been allocated USD 128 million, of which USD 92 million has been disbursed; the IDB has been allocated USD 42 million, of which USD 6 million has been disbursed; and the World Bank has been allocated USD 90 million, of which USD 33 million has been disbursed.



⁴ This section is based on the information provided by the Partner Entities as of March 31, 2013.

Annex I - Cumulative Funding Decisions Details

Projects	Title	Partner Entity	
-	Haiti Emergency Development Policy Operation	WB	25.00
	Program to Establish a Partial Credit Guarantee Fund	IDB	12.50
	Debris Management Project	UN	15.68
	Haiti Southwest Sustainable Development Program	UN	7.40
	Disaster Risk Reduction in the South Department	UN	7.40
	Natural Disaster Mitigation in the South Department	IDB	14.00
	Reconstruction of the Education Sector	IDB	10.00
	Capacity Building for Disaster Risk Management	UN	1.89
	Demolition and Debris Removal with Heavy Equipment	UN	23.13
	Port-au-Prince Neighborhood Housing Reconstruction Project	WB	65.00
	Housing and Neighborhood Reconstruction Support Program	UN	22.83
	Earthquake Prevention Plan for the North of Haiti	UN	9.22
	Capacity Building Program to the IHRC	UN	0.93
	Targeted Budget Support Operation a/	WB	15.00
	16 Neighborhoods, 6 Camps	UN	27.76
	Development of Milk Production and Processing in Haiti	UN	1.85
	TVET Education Project	IDB _	5.00
		Sub-total	264.58
Fees	Debris Management Project	UN	1.27
	Haiti Southwest Sustainable Development Program	UN	0.60
	Disaster Risk Reduction in the South Department	UN	0.60
	Capacity Building for Disaster Risk Management	UN	0.11
	Demolition and Debris Removal with Heavy Equipment	UN	1.87
	Housing and Neighborhood Reconstruction Support Program	UN	1.84
	Earthquake Prevention Plan for the North of Haiti	UN	0.74
	Capacity Building Program to the IHRC	UN	0.07
	16 Neighborhoods, 6 Camps	UN	2.24
	Development of Milk Production and Processing in Haiti	UN	0.15
		Sub-total	9.50
Administrative	FY11 Secretariat		1.05
Budgets	FY11 Trustee		0.45
	FY12 Secretariat		0.88
	FY12 Trustee		0.30
	FY13 Secretariat		0.85
	FY13 Trustee	<u> </u>	0.18
		Sub-total	3.71
		Total	277.79

a/ The amounts have been set aside following approval by the HRF Steering Committee of the Project Concept Note and subject to the no-objection approval by the Steering Committee of complete project documents.



Annex II - Partner Entity Disbursement Details

